
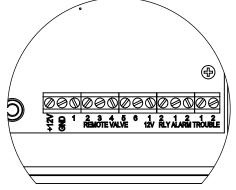
## WATERCOP PRO PVC WIRING GUIDE **12 VDC SYSTEM**





**REMOVE JUMPERS FROM TERMINALS 2, 3, 4 & 5** ATTACH CABLE LEADS TO **REMOTE VALVE TERMINALS** AS FOLLOWS: 1 - BLACK 2 - RED 3 - GREEN 4 - BROWN / YELLOW FOR OUTDOOR 5 - WHITE **BLUE LEAD IS NOT USED** 

DYNAQUIP CONTROLS - 10 HARRIS INDUSTRIAL PARK - ST. CLAIR, MO 63077 TEL. 800-545-3636 FAX. 636-629-5528 www.watercop.com

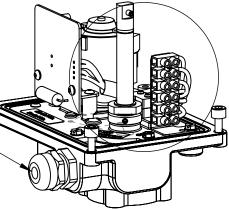
OUTDOOR CABLES 192600.025 / 192600.050 / 192600.075 **INSTALL CABLE RESTRAINT INTO ACTUATOR HOUSING** 

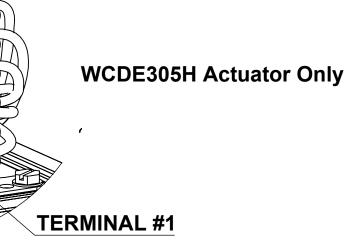
CAMS

FEED CABLE THROUGH CABLE RESTRAINT AND ATTACH LEADS TO TERMINAL BLOCK AS FOLLOWS: NOTE THE LOWEST TERMINAL IS NO. 1 1 - BLACK

- 2 RED
- 3 GREEN
- 4 BROWN / YELLOW FOR OUTDOOR
- 5 WHITE
- **BLUE LEAD IS NOT USED**

NOTE: ROUTE WIRES AWAY FROM CAMS AND TIGHTEN CABLE RESTRAINT





192544 REV. D